Dashboard

Chemistry


Chemistry

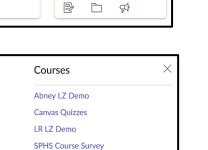
E

- Log in to canvas at <u>https://paulding.instructure.com.</u>
- An observer account allows a parent to view a child's dashboard, view but not submit assignments, and communicate with the teacher.
 - Parents need an observer account to view their child's course activity.
 - <u>Click here</u> for directions on creating a Canvas account.
 - Parents **should not** use their student's log in credentials.
- On the dashboard, click the card for the desired course.

• If you don't see the course, click **Courses** in the global navigation pane on the left, click **All Courses**, then select the course.

• Click **Modules** in the course navigation pane on the left.







 (\mathbf{i})

Math

Math

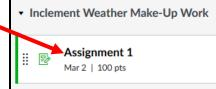
History

History

Ð 🗅

Home

Modules





Communicating with the teacher

To communicate with your child's teacher via Canvas.

• Click **Inbox** in the global navigation pane on the left.



Ø

- Click the **Compose a new message** icon at the top of the page.
- Select the course.
- Select **Teachers** in the To field; then select the teacher name.

Compose Message		\boxtimes
Course	Select course 🗸	
То		[ð]
Subject	No subject	
	Send an individual message to each recipient	

- Enter a subject.
- Type your message.

• Click Send.



• A number will appear on your Inbox when you receive a new message; click the inbox to read the message.

